Licensing Statistical Report

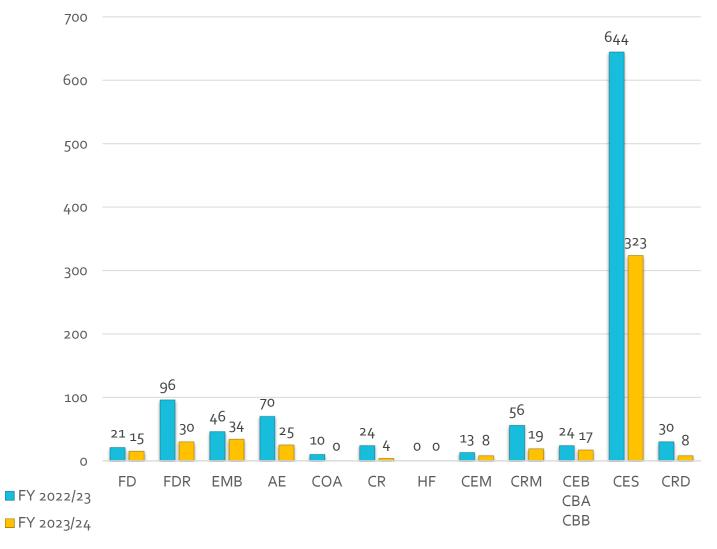
Fiscal Year 2023-24

(July 2023- December 2023)

Licensing Performance Measures

License Type	# of Complete Apps Received	Target Timeframe	Average Timeframe
FD	2	90	68
FDR (Exam)	90	20	30
FDR	57	20	6
EMB (Exam)	21	20	22
EMB	16	30	4
AE	16	20	30
COA	0	90	0
CR	1	90	46
HF	0	90	0
CEM (Exam)	3	20	12
CEM	4	20	7
CRM (Exam)	10	20	29
CRM	15	20	10
CEB (Exam)	3	20	25
СЕВ	9	20	1
CES	315	20	28
CRD	7	20	13

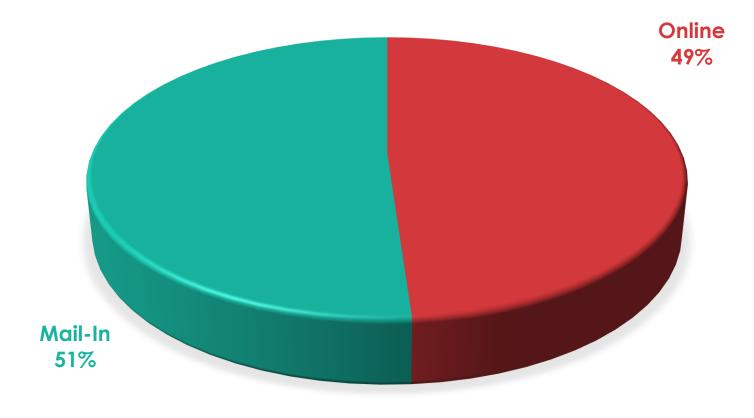
Licenses Issued



FY 2022/23 New licenses issued = 1,034 *FY 2023/24 New licenses issued = 483

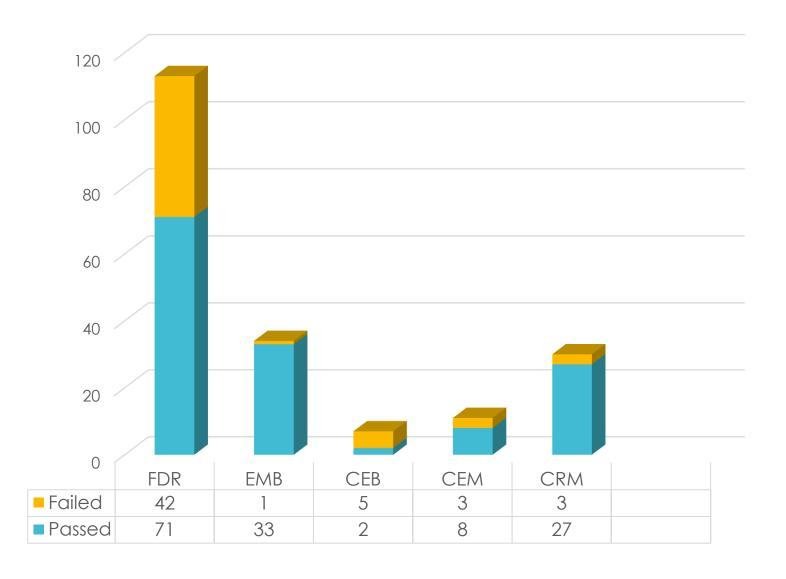
License Renewals

ONLINE V. MAIL-IN



Total licenses renewed = 3,577

Exam Pass Rates



Application Deficiencies

Common Application Deficiencies

- Request for Live Scan Service form with every application
- Official transcripts sent directly to Bureau from educational institution
- Corporate resolution to grant the applicant authority to submit application
- Zoning permit or letter from city/county
- Corporate officers do not match CA Secretary of State filings

APPLY ONLINE ON CFB CONNECT!