## Licensing Statistical Report

Fiscal Year 2022-23 (as of 12/31/2022)

### Licensing Performance Measures

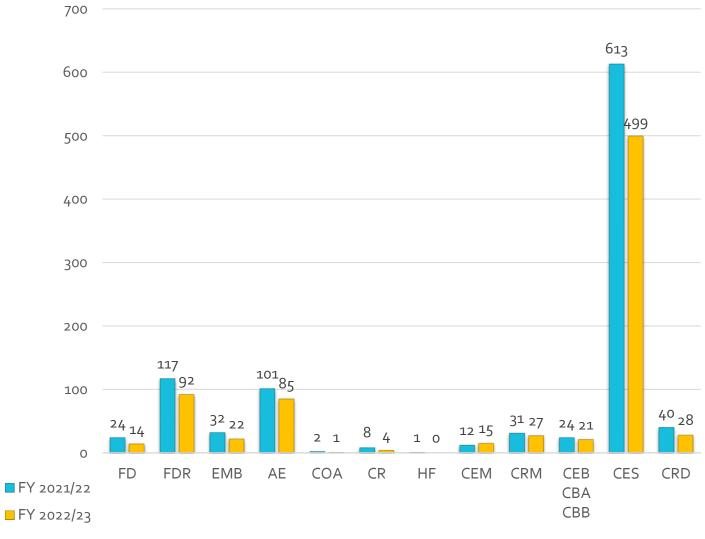
License Type	# of Complete Apps Received	Target Timeframe	Average Timeframe
FD	5	90	63
FDR (Exam)	73	20	12
FDR	51	20	6
EMB (Exam)	16	20	12
EMB	12	30	10
AE	26	20	15
COA	3	90	58
CR	5	90	74
HF	0	90	n/a
CEM (Exam)	5	20	12
CEM	3	20	11
CRM (Exam)	18	20	12
CRM	19	20	8
CEB (Exam)	5	20	14
CEB	12	20	1
CES	318	20	14
CRD	11	20	14

#### Licensing Performance Measures

## Cemetery Salesperson Online vs Paper Application

License Type	# of Complete Apps Received	Target Timeframe	Average Timeframe
CES - Online	77	20	11
CES - Paper	241	20	14

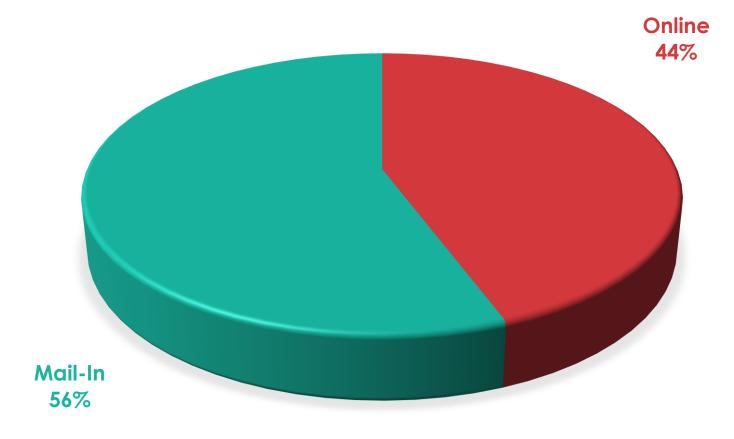
#### Licenses Issued



FY 2021/22 New licenses issued = 1,005 FY 2022/23 New licenses issued = 555 (as of 12/31/2022)

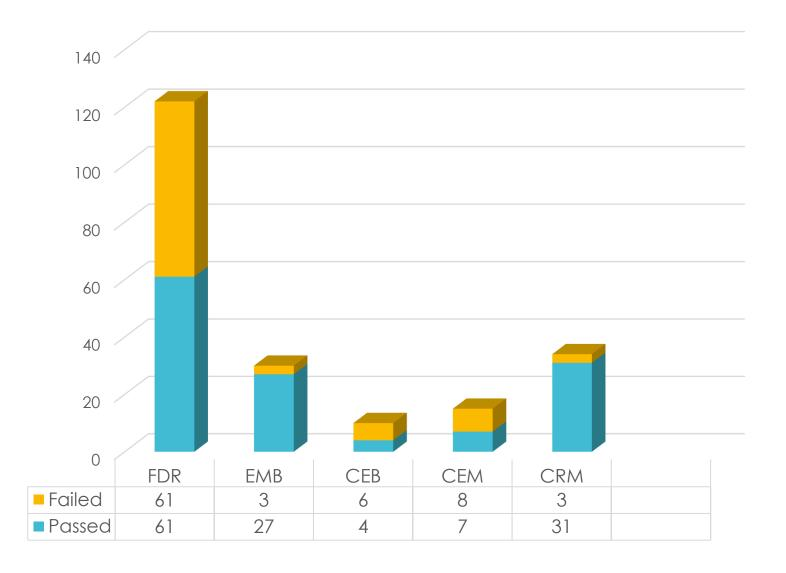
#### License Renewals

#### **ONLINE V. MAIL-IN**



Total licenses renewed = 3,698

### Exam Pass Rates



# Application Deficiencies

#### Most Common Application Deficiencies

- Request for Live Scan Service form with every application
- Official transcripts sent directly to Bureau from educational institution
- Corporate resolution to grant the applicant authority to submit application
- Zoning permit or letter from city/county
- Corporate officers do not match CA Secretary of State filings