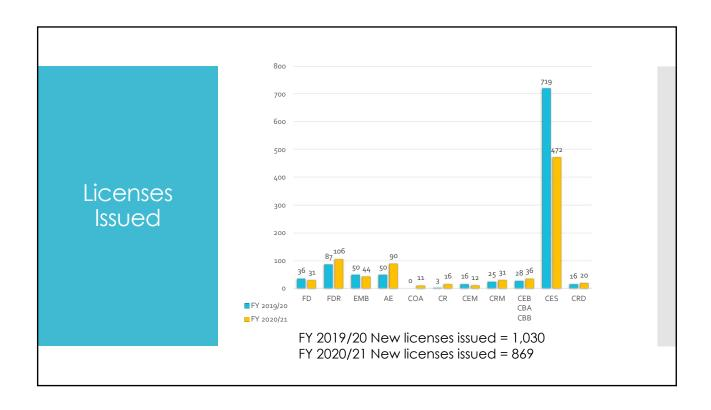
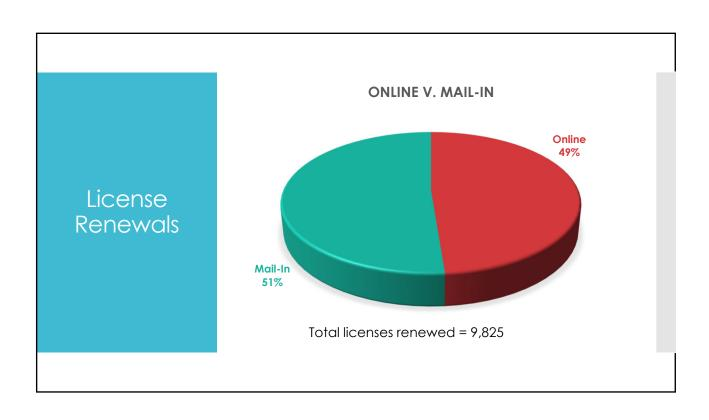
Licensing Statistical Report

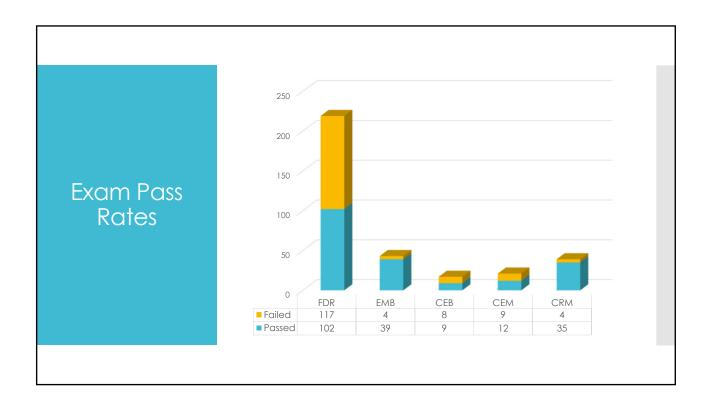
Fiscal Year 2020-21

Licensing
Performance
Measures

License Type	# of Complete Apps Received	Target Timeframe	Average Timeframe
FD	14	90	64
FDR (Exam)	128	20	16
FDR	92	20	17
EMB (Exam)	27	20	12
EMB	30	30	16
AE	62	20	11
COA	0	90	n/a
CR	7	90	81
CEM (Exam)	11	20	13
CEM	9	20	16
CRM (Exam)	43	20	20
CRM	29	20	18
CEB (Exam)	12	20	15
СЕВ	21	20	3
CES	492	20	16
CRD	16	20	19







Application Deficiencies

Most Common Application Deficiencies

- Request for Live Scan Service form with every application
- Official transcripts sent directly to Bureau from educational institution
- Contractual agreement to share preparation and/or storage
- Zoning permit or letter from city/county
- Separate payment for cemetery and funeral fees